
FLUSH CASEMENT GU Hinge Adjustment Guide





Please note this guide applies to Bereco Flush casement windows supplied with GU hinges pre 2015.

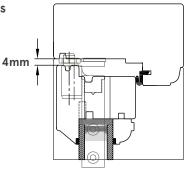


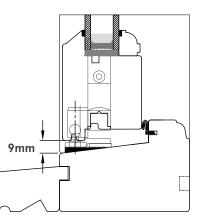
2. Correct Tolerances

Important Distance must be 4mm between sash & frame head.

If adjustments are required refer to point 3B (height adjustment) to achieve this.

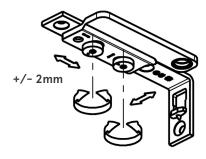
Bottom distance should be 9mm





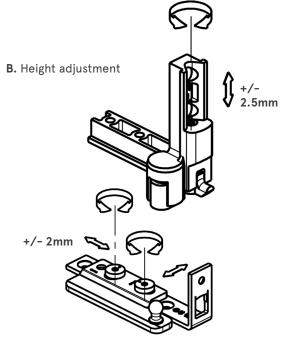
3. Hinge Adjustment

A. Top hinge lateral and compression adjustment



+/- 1mm

Note: All adjustments should be done with a Gr.15 Torx Key.



C. Top hinge lateral and compression adjustment